

Newsletter of the Santa Clara Valley Carvers – Chapter #1 California Carvers Guild

October 2023

SCVC is a non-profit educational (501-C) organization under the California Carvers Guild. The Santa Clara Carvers meet Mondays 10AM-2PM, and Thursdays 7PM-9PM, so that we can accommodate diverse schedules. Monday meetings are held at the Los Gatos Adult Recreation Center at 208 E. Main, Los Gatos, CA. For Thursday meetings, contact Dave Osterlund at d_osterlund@msn.com or Contact: Alan Huntzinger.

Chapter Contacts:	Chapter Links:
President: Alan Huntzinger	Web Site: https://SantaClaraValleyCarvers.org
Vice President: Jim Phipps	
Secretary: Roman Chernikov	Newsletter deadline is the 25 th of the month. Send photos and articles to
Treasurer, SCVC and CCG membership: Dave Osterlund	editor@santaclaravalleycarvers.org
CCG Advisor: To be filled.	
Editor: Rena Gooding editor@santaclaravalleycarvers.org	Octobel
Web Master: Roman Chernikov	
To contact send an email to: contact@santaclaravalleycarvers.org	6 1 2 2 2 2 2 2 2 2 2 2 2 2 2 2 2 2 2 2

PREZ SEYS,

The Pleasanton Show and Antique Show were both successful. Although the Auto Show was the same weekend as Pleasanton made it a little difficult to attend both. One of the judges complained that my motorcycle had a different number of spokes on the two wheels. Hey, if Harley Davidson can place wire spokes on the front wheel and a solid disk on the back, I can have a different number of spokes on the two wheels. It was a spoon for goodness sakes.



This motorcycle carving is of a Rolls - Harlleykin model. It rolls easily down hills BUT Harleykin motor up the next. You can tell when a Harleykin is nearby because of its THUMP, THUMP, THUMP as the wheels turn.

I carved a face on the street tree in front of my house, where a cut branch had been cut off. I had to work around some of the ragged edges where the cut branch pulled pieces out. The deep sockets became eyes. It's not a very beautiful face, but it is better than a blank scar.

This month we announced open carving sessions for the public to join us with some mentoring and wood blanks to carve pumpkins and ghosts for Halloween ornaments. WE have many blanks to start carving on. Let's hope there is some interest from the public. We probably have enough blanks for all of our regular carvers to make a pumpkin totem pole, of a pin to wear on a sweater. Let's see who can imagine the best in our Chapter' or the public carver.

Prez, Alan

Our Lobby Table for September



Items needed for display Table.

January - Chip carving.	July - Animals, birds, and fish
February – Spoons	August - Linoleum block carvings and prints.
March – St Patrick decorations	September - People, Vikings, Cowboys.
April – Bunnies, carved and pierced Eggs.	October - Halloween, Pumpkins, Witches.
May – Flowers and spring growth	November - Fall leaves, Thanksgiving.
June – Bark houses and driftwood	December - Winter scenes, Santas, Dreidels

Monday Meeting 10am to 2pm	Calendar and Meeting Locations The Monday club will be meeting at the Los Gatos senior center at 208 E. Main St. Room 206. There's a yearly 55+ dues of \$30 each to use the facility, paid at the front desk.
	CCG dues are \$25, and Dave Osterlund will collect them and send them to CCG.
Thursday Meeting 7pm to 9pm bi-weekly.	Dave Osterlund will host meetings in his garage Contact Dave for the location of the meeting. Or visit our website and send a message. contact@santaclaravalleycarvers.org
	Monday 9:00 AM - 10:30 AM - Oregon Carvers weekly carving session (Zoom)
	Monday 10:00 AM - 2:00 PM - Santa Clara Valley Carvers meeting in person
	Thursday 10:00 AM - 11:30 AM - Tri-Valley (Pleasanton) wood carvers (Zoom)
	Thursday 7:00 PM - 9:00 PM - Santa Clara Valley Carvers meeting in person
Oct 2 nd , 9 th ,16 th , 23 rd and 30 th .	Pumpkin Carving classes at Los Gatos Adult Recreation Center, 208 E. Main St Los Gatos, CA 10am to 2pm
Nov 6 th , 12 th ,19 th ,27 th	Get ready for the holidays, come learn to carve a snowman or a gnome. At the Los Gatos Adult Recreation Center 208 E. Main Street 10am to 2pm
Dec 4 th	Chip Carving for beginners by Roman Chernikov at Los Gatos Adult Recreation Center 208 E. Main Street 10am to 2pm
Dec TBD	Holiday Party

Wooden Pumpkin Carving Workshop – October 2023



Free Pumpkin Carving Class every Monday in October.

Join us from 10am to 2pm or any portion of that time to learn and ask questions about wood carving. 208 E. Main Street, Los Gatos, CA in the Los Gatos Adult Recreation Center. We have the wood, extra knives for you to borrow or bring your own and we are here to guide you and answer any questions about woodcarving.

San Jose Auto Show at Kelly Park

Our club had a table at the show. It is always a fun show.

REPRESENTING OUR CLUB from Left to Right is:

ALAN HUNTZINGER,

DAN BRADY,

DAVE OSTERLUND





Tri-Valley Wood Carvers Annual Show

Some of our Members had entries in the competition. Here are the results:

Alan Huntzinger Motorcycle took 3rd place.

Alan Huntzinger's Turtle using Found Wood.

Alan Hunzinger's Wild Beast



Joanne Carroll won 1st place



Joanne Carroll Won 1st place with a woodburning of Giraffes.

Joanne Carrol Won 1st place with an old Man Bark carving.

Rena Gooding

Western Fence Lizard took 1st place and also Runner up for Best in Show.





Some of our Members had Display tables at the Tri-Valley Carving Show




Our Carving Progress

Jordan Makower's Linoleum Blocks

Kayla at the Carousel This carved linoleum block is based on a photo taken on the Oak Meadow Park English Carousel (2009).





Jordan Makower

Seahorse Linoleum Block

Remember, this is a 'raised relief' medium. I will be experimenting with a different mode of printing.






Jordan Makower Scrimshaw on a piano key and on a Shell – Nature is Perfect



This is an old ivory. piano key, about 2 cm wide.



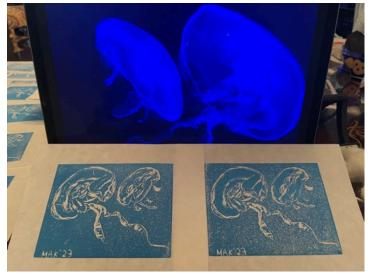
'Scrimshaw' made at Pleasanton Tri-Valley Carver's Show.

Scrimshaw on a Tiger Cowry Shell from the Philippines, it is about 1.6" wide.

Jordan's Jellyfish This is a 4" x 3" linoleum block. The left print hasn't been 'washed'. Try to view each print by itself.

(The computer screen was my model, and shows the true tones of the jellyfish)





Jordan Makower's - Lizard

This block is 4" x 3". Rena Gooding carved a detailed Western Texas Fence Lizard. This piece is being made to honor her artistry.

